

# 02 Push-to-Close Latch

# Steel strikes

- Ferrous keepers for magnet catch
- Self-adhesive or screw mount

#### **Material and Finish**

Steel, zinc plated Adhesive:

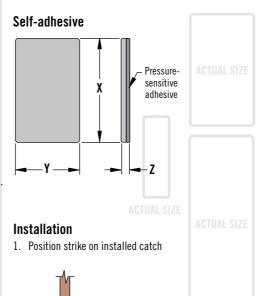
Neoprene foam with acrylic

## **Installation Notes**

Be sure the mounting surface is clean and capable of retaining a satisfactory adhesive bond.
Self-adhesive mounted strikes are designed to function under intermittent break-away loads.
Use screw-mounted strikes for continuous load applications.

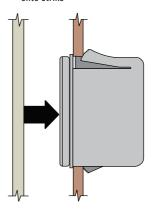
#### **Part Number**

See table

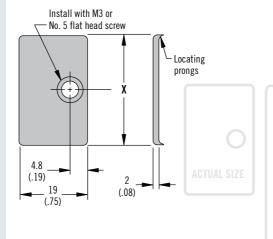


For Use with Series Catch	Strike Part Number	X	Υ	Z
300	02-14-301-14	24	8	2.4
400		(.94)	(.31)	(.10)
100	02-14-101-14	32	19	2.8
600	02-14-101-14	(1.25)	(.75)	(.11)
200	02-14-201-14	51 (2.00)	19 (.75)	2.8 (.11)
800	02-14-201-14			

2. Remove protective paper. Close door or panel onto strike



## **Screw-Mounted**



For Use With Series Catch	Strike Part Number		
100	02-14-102-11	32 (1.25)	
600	02-14-102-11		
200	02-14-202-11	51 (2.00)	
800	UZ-14-ZUZ-11		



